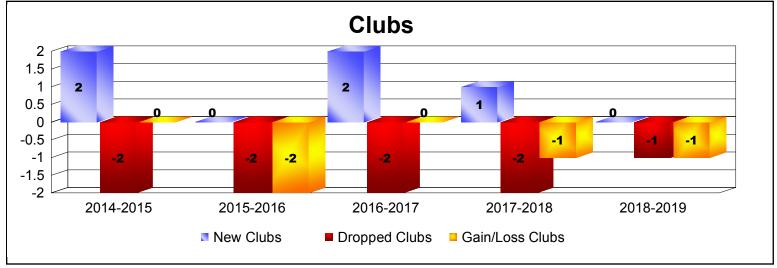
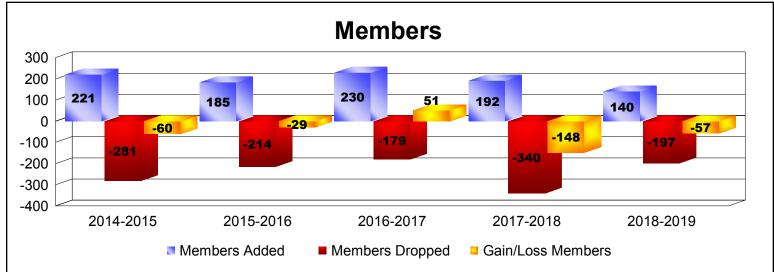
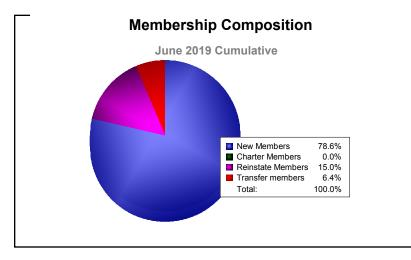
District 4 C5

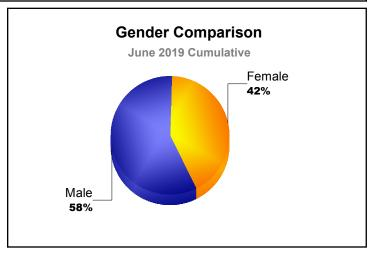
As of June 2019 Cumulative

Year	New Clubs	Dropped Clubs	Gain/ Loss Clubs	New Members	Charter Members	Reinstate Members	Transfer Members	Total Member Added	Total Members Dropped	Gain/ Loss Members
2014-2015	2	-2	0	153	45	10	13	221	-281	-60
2015-2016	0	-2	-2	140	24	9	12	185	-214	-29
2016-2017	2	-2	0	154	58	6	12	230	-179	51
2017-2018	1	-2	-1	123	43	17	9	192	-340	-148
2018-2019	0	-1	-1	110	0	21	9	140	-197	-57
Average	1	-2	-1	136	34	13	11	194	-242	-49









MBR0065 Page 1 of 1 10/3/2019 3:06:41PM